

Company Presentation Flughafen Wien AG Results 2007





Content









- 2. Financial Results 2007 and Investments
- 3. Results by Segment





- 4. Traffic Results
- 5. Strategy



6. International Investments



Highlights 2007



Highlights 2007

Revenue:	EUR 521.4 m.	+	12.4%
• EBITDA:	EUR 191.0 m.	+	12.6%
• Net profit : after minority interests	EUR 87.7 m.	+	14.2%
Dividend per share:	EUR 2.50	+	13.6%
 Passengers: (above European average of 	f 6.5 %*)	+	11.3%

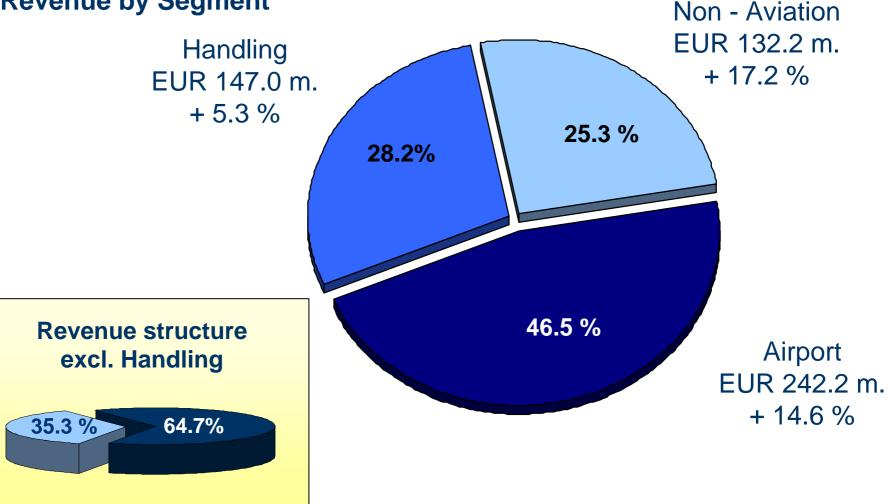




EUR m.	2007	2006	C	Change in %
Revenues	521.4	463.9	+	12.4
Other income	14.3	13.4	+	7.1
Operating income	535.7	477.3	+	12.3
Operating expenses (excl. depreciation)	344.7	307.6	+	12.1
EBITDA	191.0	169.6	+	12.6
Depreciation	70.6	66.0	+	7.1
EBIT	120.3	103.7	+	16.1
Financial results	- 6.4	- 1.8	+	249.4
EBT	114.0	101.9	+	11.9
Taxes	26.5	24.3	+	9.1
Minority interests	-0.2	0.8	-	129.2
Net profit after minority interests	87.7	76.8	+	14.2



Revenue by Segment





Summary of Operating Expenses

EUR m.	2007	2006		nange in %
Consumables and services used	37.0	34.5	+	7.3
Personnel expenses	213.4	197.9	+	7.8
Depreciation	70.6	66.0	+	7.1
Other operating expenses	94.4	75.2	+	25.5
Total operating expenses	415.4	373.6	+	11.2



Cash Flow

EUR m.	2007	2006
From operating activities	+ 164.4	+ 142.2
From investing activities	- 277.1	- 266.4
From financing activities	+ 50.1	+ 192.9
Change in cash and cash equivalents incl. revaluation reserve for securities and foreign exchange differences	- 62.6	+ 68.7
Cash and cash equivalents at the end of the year	+ 29.3	+ 91.9



Financial Indicators

in %	2007	2006
EBIT margin	22.5	21.7
EBITDA margin	35.7	35.6
ROE	12.0	11.3
ROCE	9.1	9.2
ROS	36.6	36.6
Gearing	40.4	25.2



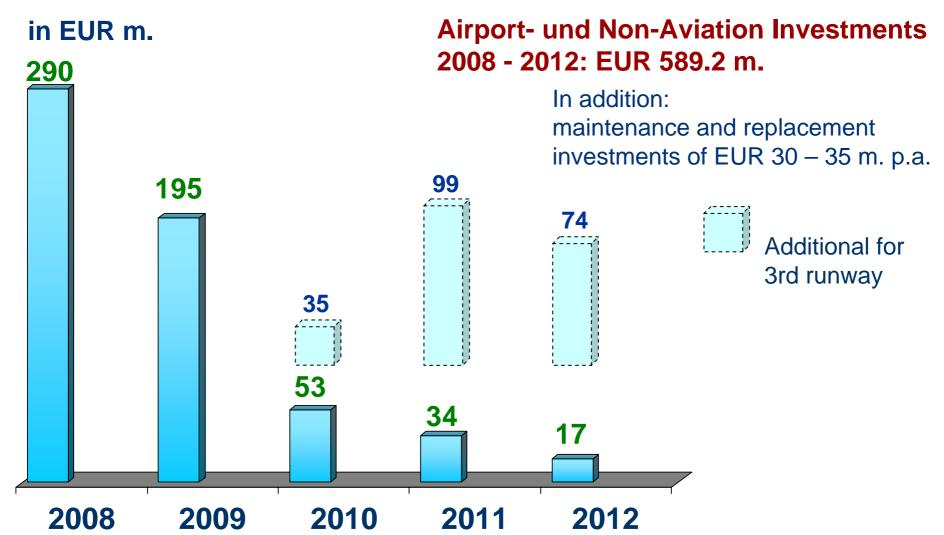
Investments 2008 – 2012 (excl. purchase of land)

	EUR m.
Terminals	333
Apron, taxiways	40
Construction on the core zone	65
Security	64
Parking	28
Others	59
TOTAL	589

3rd runway 2010 – 2012:



Investments 2008 – 2012 (excl. purchase of land)







Airport Segment*

EUR m.	2007	2006
Revenue	242.2	211.3
Segment earnings (EBIT)	94.1	75.7
EBIT margin in %	34.4	31.4
EBITDA margin in %	48.4	46.9
Av. number of employees	378	382

* Airport Segment

The Airport Segment covers the operation and maintenance of the terminal and movement areas as well as all facilities involved with passenger and baggage handling.



Handling Segment*

EUR m.	2007	2006
Revenue	147.0	139.6
Segment earnings (EBIT)	11.8	12.8
EBIT margin in %	6.9	7.9
EBITDA margin in %	11.4	12.0
Av. number of employees	2,089	2,020

* Handling Segment

The Handling Segment provides a wide range of services for scheduled, charter and general aviation flights.



Non – Aviation Segment*

EUR m	2007	2006
Revenue	132.2	112.8
Segment earnings (EBIT)	35.2	35.2
EBIT margin in %	17.6	19.6
EBITDA margin in %	29.9	31.5
Av. number of employees	1,465	1,278

* Non-Aviation Segment

The Non-Aviation Segment comprises various services related to airport operations such as shopping, gastronomy, parking and security services as well as the development and marketing of real estate.





Highlights

	Traffic growth in 2007	+ 11.3 %
	above European average (+ 6.5%*)	
•	Strong development in flights to Middle East	+ 18.5 %
	Flights to Eastern Europe	+ 24.8 %
	Low-cost carriers	+ 57.2%
_		

• 20 million passengers expected in 2008 (instead of 2010)



Passengers: 18,768,468 (+11.3%)

Transfer passengers: 5,991,884 (+5.6%)

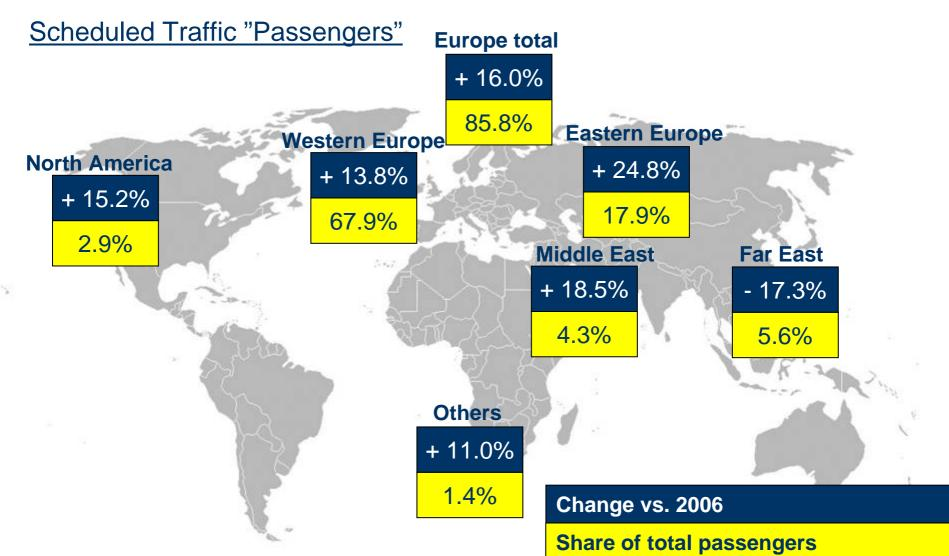
Flight movements: 254,870 (+7.3%)

MTOW (in tonnes): 7,347,754 (+8.6%)

Cargo incl. trucking (in tonnes): 272,362 (+2.5%)







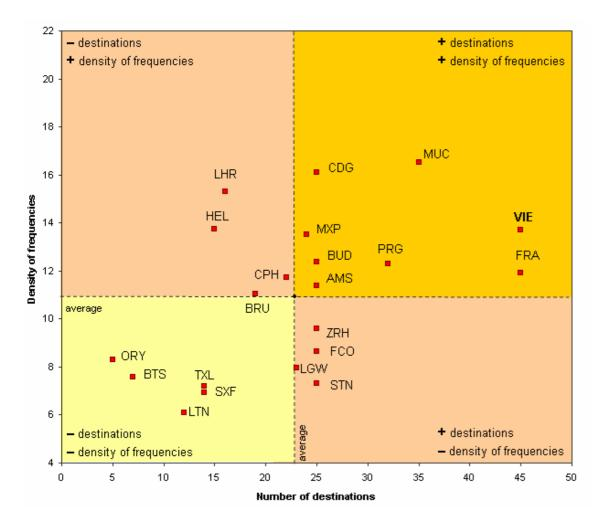


<u>Airlines – share of passengers</u>

%	2007	2006
Austrian Airlines Group	52.6	57.0
Air Berlin	6.7	6.3
Niki	5.5	4.5
Lufthansa	5.3	5.6
Skyeurope Airlines	3.4	0.0
Germanwings	2.5	2.1
British Airways	1.8	2.1
Swiss Intl.	1.7	1.8
Air France	1.6	1.8
KLM	1.2	1.4
Others	17.7	17.4



Comparison of Eastern Europe destinations and frequencies - summer 2007





Comparison - Punctuality at European Hubs

Departures delayed more than 15 minutes

	delayed flights (more than 15 min.) in %
Vienna International Airport	17.9
Milan Malpensa	21.1
Amsterdam	21.4
Zurich	21.4
Munich	22.6
Copenhagen	22.7
Frankfurt	24.3
Paris CDG	27.3
Rome	30.1
London Heathrow	35.5



Traffic Results 1-2/2008

	January 2008	February 2008	January- February 2008
Passengers	1,314,531	1,360,041	2,674,572
Change in %	+ 14.5	+ 20.3	+ 17.4
MTOW (in tonnes)	598,507	586,560	1,185,067
Change in %	+ 14.5	+ 20.3	+ 17.3
Flight movements	20,912	20,443	41,355
Change in %	+ 11.6	+ 16.3	+ 13.9
Cargo incl. trucking (in tonnes)	20,990	21,653	42,643
Change in %	+ 9.4	+ 9.4	+ 9.4



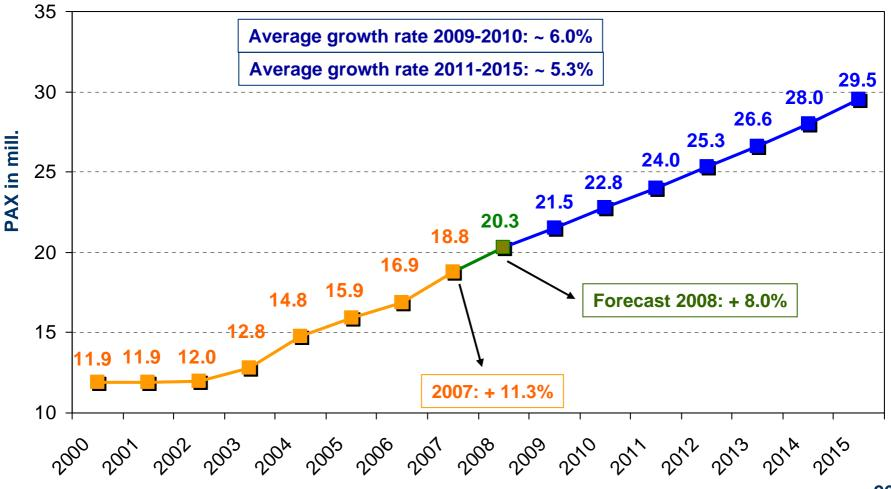
Forecast 2008

- Passengers + 8.0 %
- MTOW + 6.0 %
- Flight movements + 6.0 %



Long-Term Forecast

Number of passengers at Vienna International Airport 2000 - 2015



- 26 -



125

Strategy



Airport Segment

Goal: growth of 1% above European average

Handling Segment

Goal: safeguard market share and quality standards

Non-Aviation Segment

- Goal: significant increase in shops and gastronomy
- Real estate development



Airport Segment

Focus on Eastern Europe, transfer hub and low-cost carriers

- Key gateway to Eastern Europe
 - (+24.8% in passengers during 2007)
- High share of transfers (31.9%)
- Low-cost carriers: 18.7% share of passenger volume

Marketing activities

- Increased international marketing activities, above all for airlines in Eastern Europe and Middle East
- > New airlines in 2007:
 - Delta Air Lines, Air Europe, Sky Europe, KD Avia, Air Transat, Saudi Arabian Airlines, Clickair, Estonian Air, Air One, Easy Jet



Tariffs in Comparison*

*Flights to all regions - all airlines - excl. security

Continuation of incentive programme





Tariffs 2008

Major changes as of 1.1.2008

- 0.09% decrease in the landing charge, parking fee and airside infrastructure charge
- 1.04% decrease in the passenger service charge and landside infrastructure charge



Handling Segment

• Contracts were concluded in 2008, among others, with following customers:

- Air Berlin
- NIKI
- SkyEurope
- Easy Jet
- Korean Air
- Delta Air Lines
- Saudi Arabian Airlines

• In January 2008 contracts were concluded with:

- Lufthansa
- Germanwings
- Market share 2007: 89.0 %

Punctuality

Number **ONE** among European airports with comparable shares of transfers (Source: Association of European Airlines - AEA)



Non – Aviation Segment

Terminal extension - Skylink :

- Substantial increase in gastronomy and shop space beginning in 2009
- Start of tender process for 52 retail shops

	Existing space in 2007	Reduction in space from 2009 onwards	Additional space Skylink	Space 2009	Additional space in T2 and PW	Space from 2010 onwards
Shopping / Gastronomy	11,000 m ²	- 1,500 m ²	9,600 m ²	19,100 m ²	2,500 m ²	21,600 m ²

• Office Park II – completion in July 2007

• Office Park III – acquisition of VIE World Trade Center in 2007



Non - Aviation Segment

- Parking:
 - Current status: 16,343 parking spaces thereof 8,728 in car parks
 - Plus 5,000 spaces in Mazur parking lot (off airport)
 - Expansion: 2,250 parking spaces in car park 4 (beginning in mid-2008)

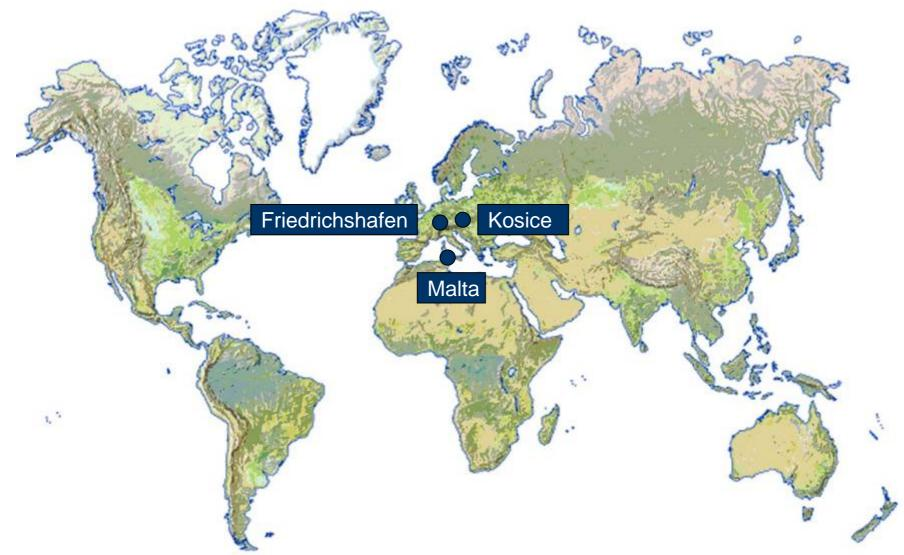
• Vienna International Airport Security Services GesmbH

Increased security controls support growth in revenue











Kosice Airport

Second largest airport in Slovakia 66% stake held by TwoOne Consortium since 25 October 2006

Location near borders of:

Poland – Ukraine – Hungary - Slovakia

443,448 passengers in 2007 (+29%)

Investment programme: ~EUR 11 m.





Malta Airport

Owners

- Government of Malta:
- Private investors:
- VIE through 100% subsidiary
- MMLC (thereof VIE: 57%)

2,970,830 passengers in 2007 (+10.4%)

20.0%

29.9%

10.1%

40.0%

- 38 -



Friedrichshafen Airport

Flughafen Wien AG is the largest single shareholder with stake of 25.15%

Located near borders of: Germany – Austria – Switzerland

655,689 passengers in 2007 (- 0.3%)





Robert Dusek Investor Relations

Tel: 01/7007-23126 Fax: 01/7007-23058 E-mail: r.dusek@viennaairport.com

Michael Kochwalter Communications

Tel: 01/7007-23333 Fax: 01/7007-23806 E-mail: m.kochwalter@viennaairport.com

VIE in the Internet:

Flughafen Wien AG

www.viennaairport.com

P.O. Box 1 A-1300 Wien-Flughafen



ITT

Company Presentation Flughafen Wien AG Results 2007

March 2008